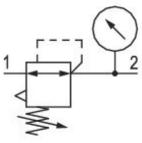
## Pressure regulator, Series 653

## G653AR006GA00N0

#### General series information Series 651

■ The AVENTICS Series 653 is an easy-to-install line of pneumatic filters, regulators and lubricators (FRLs) that offer the industry's highest flow rates and widest temperature ratings. Available in 1/2-inch, 3/4-inch, and 1-inch port sizes, these FRLs are ideal for automotive and tire, packaging, food and beverage, and process applications requiring highly reliable operation and robust, modern-looking equipment. Available with integrated redundant safe exhaust valve and IIoT enabled air flow sensor.





#### Technical data

Industry Industrial

Parts Pressure regulator

Pressure gauge With integrated pressure gauge

Port G 1

Compressed air connection standard according to ISO 228-1

Nominal flow Qn 11500 l/min
Regulation range min. 0.5 bar
Regulation range max. 16 bar
Working pressure min. 0 bar
Working pressure max 20 bar

Min. ambient temperature -20 °C

Max. ambient temperature 50 °C



Ambient temperature note Extended temperature range min./max. (optional)

-40 °C ... 80 °C

Regulator type Can be assembled into blocks

Certificates ATEX optional

Hysteresis 0,4 bar

Medium Compressed air

Neutral gases

Weight 1.1 kg

#### Material

Housing material Aluminum
Material front plate Polyamide

Seal material Nitrile butadiene rubber Part No. G653AR006GA00N0

#### **Technical information**

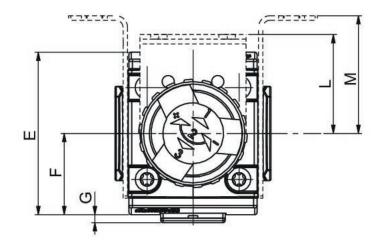
The pressure dew point must be at least 15 °C less than ambient and medium temperature and may not exceed 3 °C.

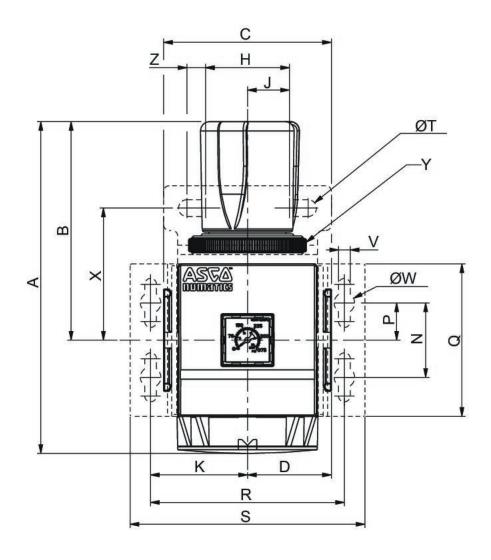
The oil content of compressed air must remain constant during the life cycle.

Use only the approved oils from AVENTICS. Further information can be found in the "Technical information" document (available in https://www.emerson.com/en-us/support).



#### **Dimensions**

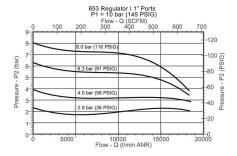







Series	653
Α	178,4
В	117,5
С	90
D	45
E	93
F	46,5
G	3
Н	45
J	22,5
K	52
L	60
М	62
N	40
Р	20
Q	82
R	104
s	126
Т	9
V	6,3
W	11
Х	71
Y	M51x2
Z	10

## Flow diagram G 1



# Flow diagram G 3/4





### Accessories overview

